## City of Vallejo

# **Annual Water Quality Report**

Water Testing Performed in 2023





City of Vallejo System, CA4810007 City of Vallejo Lakes System, CA4810021 The City of Vallejo welcomes this yearly opportunity to provide our customers with the Annual Water Quality Report. We have included information so you know where your drinking water comes from, how it is treated and how its quality compares to drinking water standards.

This report contains information from water quality testing in 2023 and shows how your water compares with primary and secondary standards established by the State Water Resources Control Board (SWRCB) and the U.S. Environmental Protection Agency (USEPA). Primary standards are health related standards whereas secondary standards relate to consumer acceptance of the water supply and govern qualities such as taste, odor, and color.

This Consumer Confidence Report (CCR) reflects changes in drinking water regulatory requirements during 2021. These revisions add the requirements of the Federal Revised Total Coliform Rule (rTCR), effective April 1, 2016, to the existing State Total Coliform Rule (TCR). The revised rule maintains the purpose to protect public health by ensuring the integrity of the drinking water distribution system and monitoring for the presence of microbials. The USEPA anticipates greater public health protection as the rule requires water systems that are vulnerable to microbial contamination to identify and fix problems. Water systems that violate the Coliform Treatment Technique or exceed the *E. coli* MCL are required to conduct assessments to determine if any sanitary defects exist. If found, these must be corrected by the water system. The State Revised Total Coliform Rule became effective July 1, 2021.

The tables in this report show each constituent found, the level at which they occur, how their level compares with standards, and their most likely source. For more information about this report, or for any questions relating to your drinking water, please call Vidia Gillula, the City of Vallejo Water Quality Manager, at (707) 649-3472.

#### **Public Participation**

You are invited to participate in our public forum and voice your opinions and concerns about your drinking water. The Vallejo City Council meets on various Tuesdays, throughout the year, at 7:00 p.m. at 555 Santa Clara Street, Vallejo. You may call the City Clerk at (707) 648-4528 for specific meeting dates.



#### **Your Water Treatment Process**

The **City of Vallejo Water System** and service area receives its finished water from the forty-two million gallons per day Fleming Hill Water Treatment Plant. This conventional treatment facility utilizes a multi-barrier process to ensure compliance with all State and Federal drinking water regulations and standards.

Initially, ozone is added to help remove dissolved organic matter and to aid in downstream processes. The water then flows to mixing basins where coagulants are added and the water is gently agitated so that fine suspended particles come together to form large 'floc' particles that settle out of the water. This process, known as coagulation, flocculation and sedimentation is followed by the addition of more ozone to disinfect and remove unwanted color, taste and odor.

The next step is filtration, where the water flows through multimedia filters consisting of granular activated carbon and sand in order to meet strict standards for clarity and to reduce the levels of microbial contaminants that could be in the untreated source water. Following filtration, the water receives additions of caustic soda (for pH and alkalinity control), fluoride (for the prevention of dental caries), and finally chlorine (to provide microbial protection throughout Vallejo's distribution system). Quality control and assurance is maintained at all times through uniform adherence to standard operating procedures and a meticulous schedule of laboratory analyses.

The **City of Vallejo Lakes Water System's** Green Valley Water Treatment Plant, which provides water service to the Lakes service area, can treat up to one million gallons per day.

First, the MIEX™ pretreatment process removes naturally-occurring dissolved organic matter. This treatment, using ion exchange resin, enables us to meet the Disinfectants and Disinfection Byproducts Rule by sufficiently lowering the levels of total organic carbon, therefore limiting the formation of disinfection byproducts such as total trihalomethanes. Total trihalomethanes are chemicals formed over time in the distribution system when dissolved organic matter combines with chlorine. Regulations require that we use chlorine to disinfect surface water.

The treatment plant's conventional treatment process uses polymer to promote coagulation, flocculation and sedimentation which removes a majority of the soil particles from the water. Then, the water gravity flows through multimedia filters consisting of anthracite and sand so that it will meet clarity standards required to decrease microbial contaminants and to aid the disinfection process. Depending on which

water source or blend of sources we are treating (Lakes Madigan and Frey and/or Putah South Canal), we may add soda ash in order to increase alkalinity and pH. The last step of the treatment process adds chlorine to disinfect the water supply and to provide continual protection in the distribution system. The Green Valley Water Treatment Plant does not add fluoride to your water.


#### A Message From the United States Environmental Protection Agency

The sources of drinking water (both tap water and bottled water) include rivers, lakes, streams, ponds, reservoirs, springs and wells. As water travels over the surface of the land or through the ground, it dissolves naturally-occurring minerals and, in some cases, radioactive material, and can pick up substances resulting from the presence of animals or from human activity.

#### Contaminants that may be present in source water include:

 Microbial Contaminants, such as viruses and bacteria, which may come from sewage treatment plants, septic systems, agricultural livestock operations and wildlife;

continued on outside panel



#### Message from Environmental Protection Agency continued from inside

- Inorganic Contaminants, such as salts and metals, which can be naturally-occurring or result from urban storm water runoff, industrial or domestic wastewater discharges, oil and gas production, mining or farming;
- Pesticides and Herbicides, that may come from a variety of sources such as agriculture, urban stormwater runoff and residential uses;
- Organic Chemical Contaminants, including synthetic and volatile organic chemicals, which are byproducts of industrial processes and petroleum production, which may also come from gas stations, urban stormwater runoff, agricultural applications and septic systems; and
- Radioactive Contaminants which may be naturally-occurring or the result of oil and gas production and mining activities.

In order to ensure that tap water is safe to drink, the U.S. Environmental Protection Agency (USEPA) and the State Water Resources Control Board (State Water Board) prescribe regulations that limit the amount of certain contaminants in water provided by public water systems. State Water Board regulations also establish limits for contaminants in bottled water that provide the same protection for public health.

Drinking water, including bottled water, may reasonably be expected to contain at least small amounts of some contaminants. The presence of contaminants does not necessarily indicate that water poses a health risk. More information about contaminants and potential health effects can be obtained by calling the USEPA's Safe Drinking Water Hotline at 1-800-426-4791.



Este informe contiene información muy importante sobre su agua para beber. Favor de comunicarse el Vallejo Water Department a (707) 648-4307 para asistirlo en español.

Ang pag-uulat na ito ay naglalaman ng mahalagang impormasyon tungkol sa inyong inuming tubig. Para makipag-ugnayan sa Vallejo Water Department, tumawag sa (707) 648-4307 para matulungan sa wikang Tagalog.



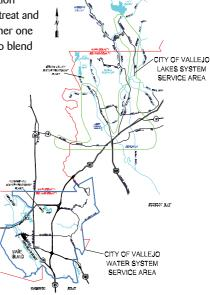
#### **Your Water Sources**

The City of Vallejo owns and operates two permitted public water systems for the benefit of our customers in two major service areas. The City of Vallejo Water System and service area provides drinking water to customers within the city limits, to some customers in the unincorporated areas adjacent to City boundaries and to a limited number of customers in the City of American Canyon.

The City of Vallejo Water System customers are fortunate because they receive water supplies from two surface water sources. The Solano Project provides source water from Lake Berryessa, transported to our facilities by the Putah South Canal. The City also receives source water from the State Water Project. This water, from Lake Oroville, travels through the Sacramento River to the State's North Bay Aqueduct pumping facilities. Our source water

pumping and distribution facilities enable us to treat and deliver water from either one of these sources, or to blend these sources before treatment at the Fleming Hill Water Treatment Plant and distribution to the Vallejo service area. The City of Vallejo Lakes Water System and service area is a public water system with its own treatment plant and distribution system

that delivers drinking water to



customers residing in the Green Valley, Old Cordelia, Jameson Canyon, Suisun Valley, Willotta Oaks, and Gordon Valley areas. This system and service area also has water available from two distinct surface water sources. In addition to the Solano Project's Lake Berryessa water delivered from the Putah South Canal by agreement with the Solano Irrigation District, this system can also treat water from Lakes Frey and Madigan, which are two interconnected lakes owned by the City of Vallejo. The Green Valley Water Treatment Plant can either treat these two sources separately, or blend these two sources before treatment and delivery to our customers. In case of emergencies, portions of this system can receive treated water from the City of Fairfield. For a copy of their Annual Water Quality Report, please call (707) 437-5386.

PRIMARY DRINKING WATER STANDARDS — Health Related Standards								
PARAMETER / CONSTITUENT	STATE	PHG	VALLEJO SERVICE AREA		LAKES SERVICE AREA		MAJOR SOURCES IN	
(units of measurement)	MCL	(MCLG)	RANGE	AVG	RANGE	AVG	DRINKING WATER	
INORGANICS								
ALUMINUM (ppm)	1	0.6	0.04 - 0.11	0.07	N/A	ND	Erosion of natural deposits; Residual from surface water treatment	
FLUORIDE (ppm)	2.0	1	0.41 - 0.77	0.62	ND - 0.16	ND	Water additive; Erosion of natural deposits; Factory discharge	
NITRATE, as nitrogen (ppm)	10	10	ND - 0.65	ND	ND - 0.52	ND	Erosion of natural deposits; Runoff and leaching from fertilizers or sewage	
MICROBIAL								
E. coli (# positive samples, State Revised Total Coliform Rule)	0	(0)	0		0		Human or animal fecal waste	
No water system, regardless of size or number of mo	onthly samples, may have any sa	mples positi	ve for E. coli without immedia	ate notifica	ation to the SWRCB and the p	oublic.		
CLARITY	ΤΤ	N/A						
	95% of samples ≤ 0.3		99.96% of samples <b>≤</b> 0.3		100% of samples ≤ 0.3			
TURBIDITY (NTU)	Maximum ≤1		Maximum = 0.08		Maximum = 0.14		Soil runoff	
	% reduction ≥ 80%		99% - 100%	99%	99% - 100%	99%		
Turbidity is a measure of the cloudiness of the water. V All samples were in compliance.	Ve monitor it because it is a good	indicator of t	the effectiveness of our filtration	on system.	MCL (TT) compliance is bas	ed on all	samples taken each month.	
DISINFECTANT	MRDL	MRDLG						
CHLORINE, Free Residual as Cl <sub>2</sub> (ppm )	4.0*	4	ND - 1.93	0.98	ND - 1.53	0.56	Disinfectant for drinking water	
DISINFECTION BYPRODUCTS	MCL	PHG						
ВКОМАТЕ (ррb)	10*	0.1	ND - 1.1	ND	N/A	N/A	2 1 4 6	
TRIHALOMETHANES, TOTAL (ppb)	80*	N/A	24 - 93	63	17 - 60	62	Byproduct of drinking water disinfection	
HALOACETIC ACIDS, SUM OF HAA5 (ρρb)	60*	N/A	10 - 32	28	3 - 21	17	,	
DISINFECTION BYPRODUCTS PRECURSOR	TT	N/A						
TOTAL ORGANIC CARBON (% Removal Ratio)	Running Annual Average (RAA) ≥ 1.00*		All RAA ≥ 1.00 Minimum = 2.1		All RAA ≥ 1.00 Minimum = 2.6		Various natural and manmade sources; Decay of natural organic matter	


Compliance with drinking water standards for the parameters marked with an asterisk (\*) above is based on a Running Annual Average (RAA), calculated quarterly. Every three months, we average all the sample results taken during the prior twelve-month period to determine our RAA. Results for minimum and maximum values (the Range) are based on individual sample results. Note that the MRDL and MCL apply to the Average result (as it appears in the table), not necessarily the Range of results, or results of any one sample.



**Notice to Customers** Residing in the **City of Vallejo Lakes System** Service Area

If you reside in the Old Cordelia service area, please contact City of Fairfield at (707) 437-5386 for a copy of their Annual Water Quality Report.

All residences on Willotta Drive received City of Vallejo Lakes System Water in 2023.



## PRIMARY STANDARDS (continued) - LEAD and COPPER Studies - Monitoring of Customers' Tap Water

PARAMETER / CONSTITUENT (units of measurement)	AL	PHG	Vallejo Service Area 90th %-ile	Number of Sites Above Action Level	Number of Sites Sampled in 2021	Lakes Service Area 90th %-ile	Number of Sites Above Action Level	Number of Sites Sampled in 2023	
COPPER (ppm at the 90th Percentile)	1.3	0.3	0.073	0	58	0.058	0	12	
LEAD (ppb at the 90th Percentile)	15	0.2	0	0	58	0	0	12	

Every three years the City is required to sample at the homeowners' faucets for lead and copper. This monitoring ensures our water is not too corrosive and does not leach unsafe levels of these metals into your drinking water. Compliance measurements are from the 90th percentile (the highest level measured from 90% of the homes sampled). The latest monitoring, for both water systems, did not detect lead in 90% of the homes sampled. Additionally, no schools requested lead sampling in 2023.

If present, elevated levels of lead can cause serious health problems, especially for pregnant women and children. Lead in drinking water is primarily from materials and components associated with service lines and home plumbing. The City of Vallejo is responsible for providing high quality drinking water, but cannot control the variety of materials used in plumbing components. When your water has been sitting for several hours, you can minimize the potential for lead exposure by flushing your tap for 30 seconds to 2 minutes before using water for drinking or cooking. If you are concerned about lead in your water, you may wish to have your water tested. Information on lead in drinking water, testing methods, and steps you can take to minimize exposure is available from the Safe Drinking Water Hotline at 1-800-426-4791 or at www.epa.gov/safewater/lead.

### SECONDARY DRINKING WATER STANDARDS — Aesthetics Related Standards

VALIFIO LAKES

PARAMETER / CONSTITUENT (units of measurement)	STATE MCL	PHG (MCLG)	SERVICE AREA		SERVICE AREA		MAJOR SOURCES IN DRINKING WATER	
(units of measurement)	INCE	(IIIOLO)	RANGE AVG		RANGE	AVG	DRINKING WATER	
ALUMINUM (ppb)	200		38 - 110	74	N/A	ND	Erosion of natural deposits; Residual from surface water treatment	
CHLORIDE (ppm)	500		10 - 47	15	13 - 89	45	Runoff / leaching from natural deposits; Seawater influence	
COLOR (units)	15	N/A	ND - 10	ND	ND - 15	ND	Naturally-occurring organic materials	
SPECIFIC CONDUCTANCE (µS/cm)	1,600	,	210 - 670	366	240 - 550	381	Substances that form ions when in water; Seawater influence	
SULFATE (ppm)	500		23 - 92	46	8 - 59	23	Runoff / leaching from natural deposits; Industrial wastes	
TOTAL DISSOLVED SOLIDS (ppm)	1,000		120 - 400	222	130 - 320	215	Runoff / leaching from natural deposits	
MONITORING for SODIUM and HARDNESS								
SODIUM (ppm)			N/A	18	N/A	19	"Hardness" is generally the	
TOTAL HARDNESS (ppm as CaCO <sub>3</sub> )	N/A	N/A	65 - 226	156	24 - 192	129	sum of magnesium and calcium ions. These ions,	
TOTAL HARDNESS (grains/gallon as CaCO <sub>3</sub> )				3.8 - 13.2	9	1.4 - 11.2	7.5	as well as sodium, are usually naturally-occuring.

#### **Special Health Concerns**



Some people may be more vulnerable to contaminants in drinking water than the general population. Immuno-compromised persons such as persons with cancer undergoing chemotherapy, persons who have undergone organ transplants, people with HIV/AIDS or other immune system disorders, some elderly, and infants can be particularly at risk from infections. These people should seek advice about drinking water from their health care providers. The USEPA/Centers for Disease Control (CDC) guidelines on appropriate means to lessen the risk of infection by Cryptosporidium and other microbial contaminants are available from the Safe Drinking Water Hotline at 1-800-426-4791.

## **Source Water Assessments and Vulnerability Summaries**

Source Water Assessments (SWA) and Watershed Sanitary Surveys evaluate the quality of the raw source water used as a drinking water supply for local communities, and examine the water's vulnerability to possible contamination from activities within the watershed. SWA were completed in 2016 for Lakes Frey and Madigan, in 2018 for the Putah South Canal, and in 2021 for the North Bay Aqueduct. The table below summarizes the possible vulnerabilities of each water source. To recieve a copy of an SWA, you may contact the SWRCB District 04 (San Francisco) office, at: www.waterboards.ca.gov/drinking\_water/certlic/drinkingwater/DWSAP.html.

#### **Vulnerability Assessments Table**

Water Source	<u>Vulnerable Activities</u>						
Lakes Frey and Madigan	Illegal body contact* Vineyards and other agriculture* Wild animal access* Animal operations						
Lake Berryessa, via the Putah South Canal	Wildfires* Runoff from roads and streets  Illegal activities/dumping Storm drain discharge  Herbicide applications Septic systems  Pesticide applications Recreation						
Sacramento River Delta, via the North Bay Aqueduct	Grazing animals* Runoff from stormwater* Runoff from agriculture* Runoff from treated wastewater* Runoff from grazing land Seawater intrusion*						
* Associated with contaminants detected in the untreated source water during the SWA							

### **USEPA Unregulated Contaminant Monitoring Rule**

**MAJOR SOURCES IN** 

**DRINKING WATER** 

Internal corrosion of household plumbing;

Discharge from industrial manufacturers; Erosion of natural deposits

Throughout 2018, the USEPA required all large public water systems to monitor for contaminants that were (or still are) unregulated. Unregulated contaminant monitoring helps the USEPA and the SWRCB to determine where certain contaminants occur and whether the contaminants need to be regulated. The 2018 monitoring program only applied to the City of Vallejo service area. The table below lists unregulated contaminants that were detected, as well as the s are scheduled and underway for UCMR5 sampling in 2024. More information is available online at www.epa.gov/dwucmr.

range and average of those detections from the 2018 sampling event. Both the vallejo and takes systems are								
PARAMETER / CONSTITUENT (units of measurement)	RANGE	AVERAGE	MAJOR SOURCES IN DRINKING WATER					
MANGANESE (ppb)	ND - 1.9	0.88	Leaching from natural deposits					
TOTAL HAA6Br (ppb)	4.3 - 8.2	5.8						
TOTAL HAA9 (ppb)	11 - 30	19	Byproduct of drinking water disinfection					

Sum of bromochloroacetic acid, bromodichloroacetic acid, dibromoacetic acid, dibromochloroacetic acid, monobromoacetic acid, and tribromoacetic acid Sum of bromochloroacetic acid, bromodichloroacetic acid, chlorodibromoacetic acid, dibromoacetic acid, dichloroacetic acid, monobromoacetic acid cetic acid, tribromoacetic acid, and trichloroacetic acid

**NOTES** 

#### **DEFINITIONS OF TERMS USED IN THIS REPORT**

**AL-Regulatory Action Level:** The concentration of a contaminant which, if exceeded, triggers treatment or other requirements that a water system must follow.

E. coli - Escherichia coli: A common coliform bacterium, some strains of which can cause infection.

**HAA5-Sum of 5 Haloacetic Acids:** 

Sum of monochloroacetic acid, monobromoacetic acid, dichloroacetic acid, dibromoacetic acid, and trichloroacetic acid.

#### MCL-Maximum Contaminant Level:

The highest level of a contaminant that is allowed in drinking water. Primary MCLs are set as close to the PHGs (or MCLGs) as is economically and technologically feasible. Secondary MCLs are set to protect the odor, taste, and appearance of

which there is no known or expected risk...

MCLG-Maximum Contaminant Level Goal: The level of a contaminant in drinking water below ..to health. MCLGs are set by the U.S. EPA.

MRDL-Maximum Residual Disinfectant Level: The highest level of a disinfectant allowed in drinking water. There is convincing evidence that addition of a disinfectant is necessary for control of microbial contaminants.

MRDLG-Maximum Residual Disinfectant Level Goal: The level of a drinking water disinfectant

below which there is no known or expected risk to health. MRDLGs do not reflect the benefits of the use of disinfectants to control microbial

N/A: Not applicable.

NTU-Nephelometric Turbidity Units:
A measure of particles in water that make it appear cloudy.

**PHG-Public Health Goal:** The level of a contaminant in drinking water below...

ND: Not detectable at testing limit.

which there is no known or expected risk to health. PHGs are set by the California EPA.

ppb: Parts per billion or micrograms per liter (ug/L).

ppm: Parts per million or milligrams per liter (mg/L).

### PDWS-Primary Drinking Water Standards:

MCLs, MRDLs, and TTs for contaminants that affect health, along with their monitoring,

reporting, and water treatment requirements.

#### **SDWS-Secondary Drinking Water Standards:**

MCLs for contaminants that affect taste, odor, or appearance of the drinking water. Contaminants with SDWSs do not affect health at the MCL levels.

## TT-Treatment Technique:

A required process intended to reduce the level of a contaminant in drinking water.

μS/cm-microsiemens per centimeter: A measure of electrical conductivity

## City of Vallejo **Water Conservation Program**

Contact us for information on free water-saving devices and services, or rebates to help reduce water use.

www.vallejowater.org

(707) 648 - 5299