
Annual Water Quality Report

Water Testing Performed in 2009





City of Vallejo System, CA4810007 City of Vallejo Lakes System, CA4810021

30073-I-0005

Este informe contiene información muy importante sobre su agua potable. Tradúzcalo ó hable con alguien que lo entienda bien.

Ang ulat na ito ay nagtataglay ng mahalagang inpormasyon. Kung kayo ay may tanong o nangangailangan ng karagdagang kaalaman ukol sa ulat na ito sa wikang Pilipino, mangyari lamang na tawagan si Jun Malit sa telepono (707) 648-4309.



The City of Vallejo welcomes this yearly opportunity to provide our customers with the Annual Water Quality Report. We have included information so you know where your drinking water comes from, how it is treated and how its quality compares to drinking water

This report tells you that in 2009, after testing for more than 100 different constituents, your drinking water met all primary and secondary standards established by the California Department of Public Health and The U.S. Environmental Protection Agency. Primary standards are health related standards where as secondary standards relate to consumer acceptance of the water supply and govern qualities such as taste, odor and color.

The tables in this report show each constituent found, the level at which they occurred, how their level compared with standards and their most likely source. For more information about this report, or for any questions relating to your drinking water, please call Sue Littlefield, City of Vallejo, Laboratory Supervisor, at (707) 649-3473.

Public Participation

standards.

You are invited to participate in our public forum and voice your opinions and concerns about your drinking water. The Vallejo City Council meets on various Tuesdays, throughout the year, at 7:00 p.m. at 555 Santa Clara Street, Vallejo. You may call the City Clerk at (707) 648-4527 for specific meeting dates.

Your Water Treatment Process

The City of Vallejo water system and service area receives its finished water from the forty-two million gallons per day Fleming Hill Water Treatment Plant. This conventional treatment facility utilizes a multi-barrier process to ensure compliance with all State and Federal drinking water regulations and standards.

Initially, ozone is added to help remove dissolved organic matter and to aid in downstream processes. The water then flows to mixing basins where coagulants are added and the water is gently agitated so that fine suspended particles come together to form large 'floc' particles that settle out of the water. This process, known as coagulation, flocculation and sedimentation is followed by the addition of more ozone to disinfect and remove unwanted color, taste and odor.

The next step is filtration, where the water flows through multimedia filters consisting of granular activated carbon and sand in order to meet strict standards for clarity and to reduce the levels of microbial contaminants that could be in the untreated source water. Following filtration, the water receives additions of caustic soda, for pH and al-kalinity control; fluoride, for the prevention of dental caries; and finally, chlorination to provide microbial protection throughout Vallejo's distribution system. Quality control and assurance is maintained at all times through uniform adherence to standard operating procedures and a meticulous schedule of laboratory analyses.

The City of Vallejo Lakes System's Green Valley Water Treatment Plant, which provides service to the Lakes service area, can treat up to one million gallons a day providing customers with drinking water meeting all drinking water standards.

First, the MIEX[™] pretreatment process removes naturally occurring dissolved organic matter. This treatment, using ion exchange resin, enables us to meet the Disinfectant/Disinfection By-products Rule by sufficiently lowering the levels of total organic carbon, therefore limiting the formation of disinfection by-products such as total trihalomethanes. Total trihalomethanes are chemicals formed over time in the distribution system when dissolved organic matter combines with chlorine. Regulations require we use chlorine to disinfect surface water.

The treatment plant's conventional treatment process uses polymer to promote coagulation, flocculation and sedimentation to remove the majority of soil particles from the water. Then, the water gravity flows through multimedia filters consisting of anthracite and sand so that it will meet clarity standards required to decrease microbial contaminants and to aid the disinfection process. Depending on which water source or blend of sources we are treating (Lakes Madigan and

Frey and/or Putah South Canal) we may add soda ash in order to increase alkalinity and pH. The last step of the treatment process adds chlorine to disinfect the water supply and provide continual protection in the distribution system. This treatment plant does not add fluoride to your water.

A Message From the United States Environmental Protection Agency


The sources of drinking water (both tap water and bottled water) include rivers, lakes, streams, ponds, reservoirs, springs and wells. As water travels over the surface of the land or through the ground, it dissolves naturally occurring minerals and, in some cases, radioactive material, and can pick up substances resulting from the presence of animals or from human activity.

Contaminants that may be present in source water include:

- Microbial Contaminants, such as viruses and bacteria, which may come from sewage treatment plants, septic systems, agricultural livestock operations and wildlife;
- Inorganic Contaminants, such as salts and metals, which can be naturallyoccurring or result from urban storm water runoff, industrial or domestic wastewater discharges, oil and gas production, mining or farming;
- Pesticides and Herbicides, that may come from a variety of sources such as agriculture, urban storm water runoff and residential uses;
- Organic Chemical Contaminants, including synthetic and volatile organic chemicals, which are by-products of industrial processes and petroleum production, and can also come from gas stations, urban storm water runoff, agricultural applications and septic systems; and
- Radioactive Contaminants, that can be naturally occurring or be the result of oil and gas production and mining activities.

In order to ensure that tap water is safe to drink, the U.S. Environmental Protection Agency (USEPA) and the California Department of Public Health (Department) prescribe regulations that limit the amount of certain contaminants in water provided by public water systems. Department regulations also establish limits for contaminants in bottled water that must provide the same protection for public health.

Drinking water, including bottled water, may reasonably be expected to contain at least small amounts of some contaminants. The presence of contaminants does not necessarily indicate that water poses a health risk. More information about contaminants and potential health effects can be obtained by calling the USEPA's Safe Drinking Water Hotline at 1-800-426-4791.





Lake Madigan Source Water for the Lakes Service Area

Your Water Sources

The City of Vallejo owns and operates two permitted public water systems for the benefit of our customers in two major service areas. The City of Vallejo Water System and service area provides drinking water to customers within the city limits, to some customers in the unincorporated areas adjacent to City boundaries and to a limited number of customers in the City of American Canyon.

The City of Vallejo Water System customers are fortunate because they enjoy an abundant water supply from two surface water sources. The Solano Project provides source water from Lake Berryessa, transported to our facilities by the Putah South Canal. The City also receives surface water from the State Water Project. This water, from Lake Oroville, travels through the Sacramento River to the State's North Bay Aqueduct pumping

facilities. Our source water pumping and distribution facilities enable us to treat and deliver water from either one of these sources or to blend OF VALLEJO these sources before LAKES SYSTEM SERVICE AREA treatment at the Fleming Hill Water Treatment Plant and distribution to the Vallejo service area. The City of Vallejo Lakes System and service area is a public water system with its own treatment plant and distri-CITY OF VALLEJO WATER SYSTEM bution system SERVICE AREA that delivers

customers residing in the Green Valley, Old Cordelia, Jameson Canyon, Suisun Valley, Willotta Oaks and Gordon Valley areas.

drinking water to

This system and service area also has water available from two distinct surface water sources. In addition to the Solano Project's Lake Berryessa water delivered from the Putah South Canal by agreement with the Solano Irrigation District, this system treats water from Lakes Frey and Madigan, which are two interconnected lakes owned by the City of Vallejo. The Green Valley Water Treatment Plant can either treat these two sources separately or blend these two sources before treatment and delivery to our customers. In case of emergencies, portions of this system can receive treated water from the City of Fairfield. For a copy of their Annual Water Quality Report, please call (707) 428-7594.

PRIMARY DRINKING WATER STANDARDS - Health Related Standards							
PARAMETER/CONSTITUENTS			VALLEJO SERVICE AREA		LAKES SERVICE AREA		MAJOR SOURCES IN
(units of measurement)	MCL	(MCLG)	(MCLG) RANGE		RANGE	AVG	DRINKING WATER
INORGANICS							
FLUORIDE (ppm)	2	1	0.3 - 1.1	1	0.1 - 0.2	0.1	Water additive or natural minerals
NITRATE as NO3 (ppm)	45	45	ND - 2.4	ND	ND	ND	Runoff and leaching from fertilizer
MICROBIAL							
TOTAL COLIFORM (% positive samples)	5% or 1 sample	(0)	ND - 0.6%	ND	ND	ND	Naturally present in the environment
For the City of Vallejo Water System, no m Lakes System, no more than one sample	the						
CLARITY							
TURBIDITY (NTU)	TT = 95% of samples \leq 0.3	n/a	100% of samples ≤ 0.3		100% of samples ≤ 0.3		Soil runoff
	Maximum ≤ 1		Maximum = 0.15		Maximum = 0.16		
	$TT = \% \ reduction \ge 80\%$		99.1% - 99.8%	99.6%	98.7% - 99.9%	99.1%	
Turbidity is a measurement of the cloudin filtration system. MCL compliance is base							
RADIOLOGICAL							
RADIUM 228 (pCi/L)	5	0.019	1.58 - 1.58	1.58	ND	ND	Erosion of natural deposits
Last sampled in 2007. The state requires substances less than once a year because							
DISINFECTANT	MRDL	EPA MRDLG					
CHLORINE, Free Residual as CL ₂ (ppm)	4.0*	4*	ND - 1.9	0.9	ND - 1.1	0.5	Disinfectant for water supply
DISINFECTION BY-PRODUCTS							
TRIHALOMETHANES, TOTAL (ppb)	80*	n/a	24 - 83	45	16 - 82	47	Drinking water disinfection
HALOACETIC ACIDS (ppb)	60*	n/a	6.1 - 22	10	ND - 16	11	Drinking water disinfection
DISINFECTION BY-PRODUCTS PRECURSOR							
TOTAL ORGANIC CARBON (% Removal Ratio)	TT = Running Annual Average (RAA) ≥ 1*	n/a	All RAA ≥ 1 minimum = 1.6		All RAA ≥ 1 minimum = 1.0		Decay of natural organic matter

*Compliance levels for the four parameters listed above are based on a running annual average determined quarterly. This means that every three months, we average all the samples taken during the prior twelve month period. Results for minimum and maximum values are based on single samples.

PRIMARY STANDARDS-LEAD and COPPER STUDY-Monitoring of Customers' Tap Water

PARAMETER/CONSTITUENTS (units of measurement)	AL	PHG	Vallejo Service Area Number of Home Sampled in 2	es > AL	Lakes Service Area Number of Hom Sampled in 2	es > AL 2008	MAJOR SOURCE IN DRINKING WATER
COPPER (ppm at the 90th Percentile)	1.3	0.3	ND	0	ND	0	Internal corrosion of household plumbing
LEAD (ppb at the 90th Percentile)	15	0.2	ND	0	ND	0	Internal corrosion of household plumbing


Every three years the City is required to sample at the customers' faucets for lead and copper. This monitoring ensures our water is not too corrosive and does not leach unsafe levels of these metals into your drinking water. Compliance measurements are from the 90th percentile (the highest level measured from 90% of the homes sampled). The latest monitoring, for both water systems, did not detect lead or copper from 90% of the homes sampled.

If present, elevated levels of lead can cause serious health problems, especially for pregnant women and children. Lead in drinking water is primarily from materials and components associated with service lines and home plumbing. The City of Vallejo is responsible for providing high quality drinking water, but cannot control the variety of materials used in plumbing components. When your water has been sitting for several hours, you can minimize the potential for lead exposure by flushing your tap for 30 seconds to 2 minutes before using water for drinking or cooking. If you are concerned about lead in your water, you may wish to have your water tested. Information on lead in drinking water, testing methods, and steps you can take to minimize exposure is available from the Safe Drinking Water Hotline or at http://www.epa.gov/safewater/lead.

SECONDARY DRINKING WATER STANDARDS - Aesthetics Related Standards

PARAMETER/CONSTITUENTS (units of measurement)	STATE MCL	PHG or (MCLG)	VALLEJO SEI AREA WAT RANGE		LAKES SERVIC WATER RANGE		MAJOR SOURCES IN DRINK- ING WATER
CHLORIDE (ppm)	500	none	10 - 54	16	10 - 75	20	Natural minerals
ODOR-THRESHOLD (units)	3	none	1.0 - 2.0	1.4	1.0 - 3.0	1.4	Natural organic matter
SPECIFIC CONDUCTANCE (µS/cm)	1,600	none	308 - 558	383	206 - 513	301	Natural minerals
SULFATE (ppm)	500	none	28 - 59	38	14 - 34	20	Natural minerals
TOTAL DISSOLVED SOLIDS (ppm)	1,000	none	193 - 349	240	129 - 321	207	Natural minerals

MONITORING FOR SODIUM and HARDNESS							
SODIUM (ppm)	none	none	24	24	17	17	Natural minerals
TOTAL HARDNESS (ppm as CaCO ₃)	none	none	84 - 184	149	40 - 180	138	Natural minerals
TOTAL HARDNESS (grains/gallon as CaCO ₃)	none	none	5 - 11	9	2 - 11	8	Natural minerals





MONITORING for CRYPTOSPORIDIUM

Beginning in 2006, federal regulations required us to monitor our raw, untreated water sources (the Putah South Canal and the North Bay Aqueduct) for levels of *Cryptosporidium* contamination for two years. Cryptosporidium is a microbial parasite commonly found in surface water throughout the U.S. After analyzing twenty-four monthly samples from each source, we did not find Cryptosporidium in the North Bay Aqueduct water and the Putah South Canal had low levels in only two samples. Results from this monitoring program demonstrated that currently, our water treatment processes are sufficient to treat the levels of Cryptosporidium possibly encountered in our raw water supplies. The filtration process removes Cryptosporidium, although commonly used methods cannot

guarantee 100% removal. Please refer to the article "Special Health Concerns" for more information regarding *Cryptosporidium*.



Your water system meets all primary and secondary drinking water standards.

City of Vallejo Water Conservation Program

Contact us for information on free water-saving devices and services or rebates to help reduce water use.

www.vallejowater.org

(707) 648-5299 or (707) 648-4479

DEFINITION OF TERMS USED IN THIS REPORT

AL-Regulatory Action Level:

The concentration of a contaminant which, if exceeded, triggers treatment or other requirements which a water system must follow.

- MCL-Maximum Contaminant Level:
- The highest level of a contaminant that is allowed in drinking water. Primary MCLs are set as close to the PHGs (or MCLGs) as is economically and technologically feasible. Secondary MCLs are set to protect the odor, taste and appearance of drinking water.
- MCLG-Maximum Contaminant Level Goal: The level of a contaminant in drinking water below which there is no known or expected risk to health. MCLGs are set by the U.S. EPA.
- MRDL-Maximum Residual Disinfectant Level: The highest level of a disinfectant allowed in



Special Health Concerns

Some people may be more vulnerable to contaminants in drinking water than the general population. Immunocompromised persons such as persons with cancer undergoing chemotherapy, persons who have undergone organ transplants, people with HIV/AIDS or other immune system disorders, some elderly, and infants can be particularly at risk from infections. These people should seek advice about drinking water from their health care providers. The USEPA/Centers for Disease Control (CDC) guidelines on appropriate means to lessen the risk of infection by Cryptosporidium and other microbial contaminants are available from the Safe Drinking Water Hotline at 1-800-426-4791.

Source Water Assessments and Vulnerability Summaries

Source Water Assessments evaluate the quality of the water used as a drinking water supply for local communities and examine the water's vulnerability to possible contamination from activities within the watershed. Source Water Assessments were completed in 2001 for the Putah South Canal and Lakes Frey and Madigan. The North Bay Aqueduct's (Sacramento Delta) assessment was completed in 2002. The adjacent table summarizes the vulnerability of each water source and provides a contact name if you would like copies of the complete assessments.

Vulnerability Assessments Table

Source	Most Vulnerable Activities	Moderately Vulnerable Activities	Contact						
Lakes Frey and Madigan	Illegal body contact* Wild animal access* Agricultural drainage*	Other animal operations Wildfires	Erik Nugteren City of Vallejo (707) 648-4482						
Putah South Canal	Illegal activities/ Dumping Herbicide applications	Road/Streets Storm drain discharge Recreational area	Alex Rabidoux Solano County Water Agency (707) 451-6090						
North Bay Aqueduct	Grazing animals* Runoff from grazing land	Runoff from agricultural land	Alex Rabidoux Solano County Water Agency (707) 451-6090						

*Associated with detected contaminants



drinking water. There is convincing evidence that addition of a disinfectant is necessary for control of microbial contaminants.

MRDLG-Maximum

- **Residual Disinfectant Level Goal:**
- The level of a drinking water disinfectant below which there is no known or expected risk to health. MRDLGs do not reflect the benefits of the use of disinfectants to control microbial contaminants.

n/a: Not applicable

ND: Not detected

- NTU-Nephelometric Turbidity Units: Particles in water that make it appear cloudy
- pCi/L: picoCuries per liter: A measure of radioactivity
- PHG-Public Health Goal:

The level of a contaminant in drinking water below which there is no known or expected risk to health. PHGs are set by the California EPA.

- ppb: parts per billion or micrograms per liter (ug/L)
- ppm: parts per million or milligrams per liter (mg/L)
- Primary Drinking Water Standards: MCLs for contaminants that affect health along with their monitoring and reporting requirements, and water treatment requirements.

Secondary Drinking Water Standards:

MCLs for aesthetic characteristics of water (such as color, taste, and odor) that may affect the consumer's acceptance of their water supply.

TT-Treatment Technique:

- A required process intended to reduce the level of a contaminant in drinking water.
- µS/cm-Microsiemens per Centimeter: A measure of electrical conductivity